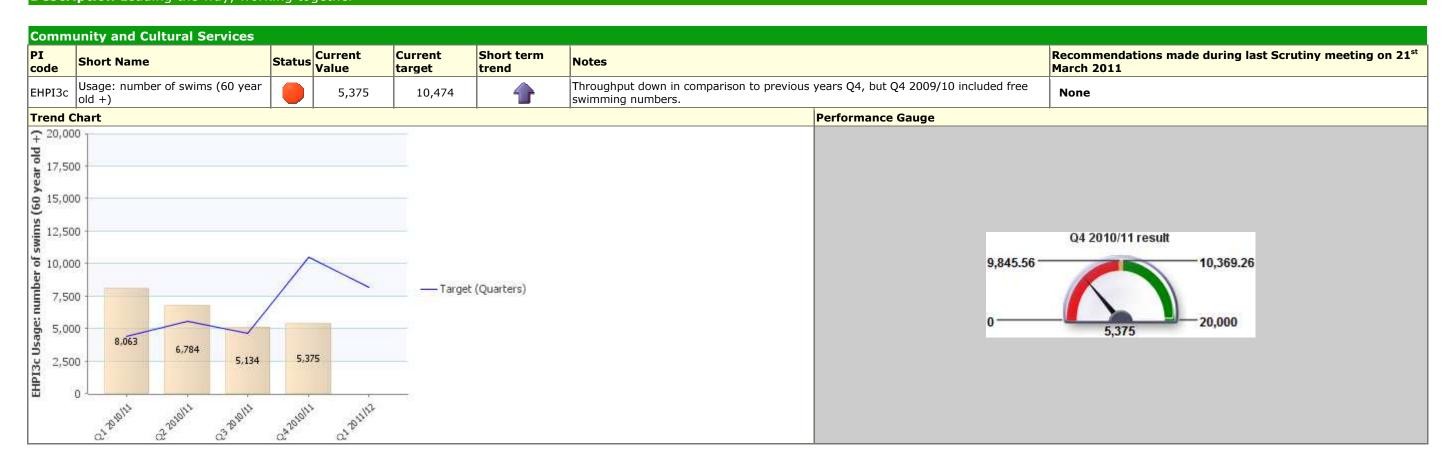
## **Community Scrutiny Corporate Healthcheck March/Quarter 4 2010/11**

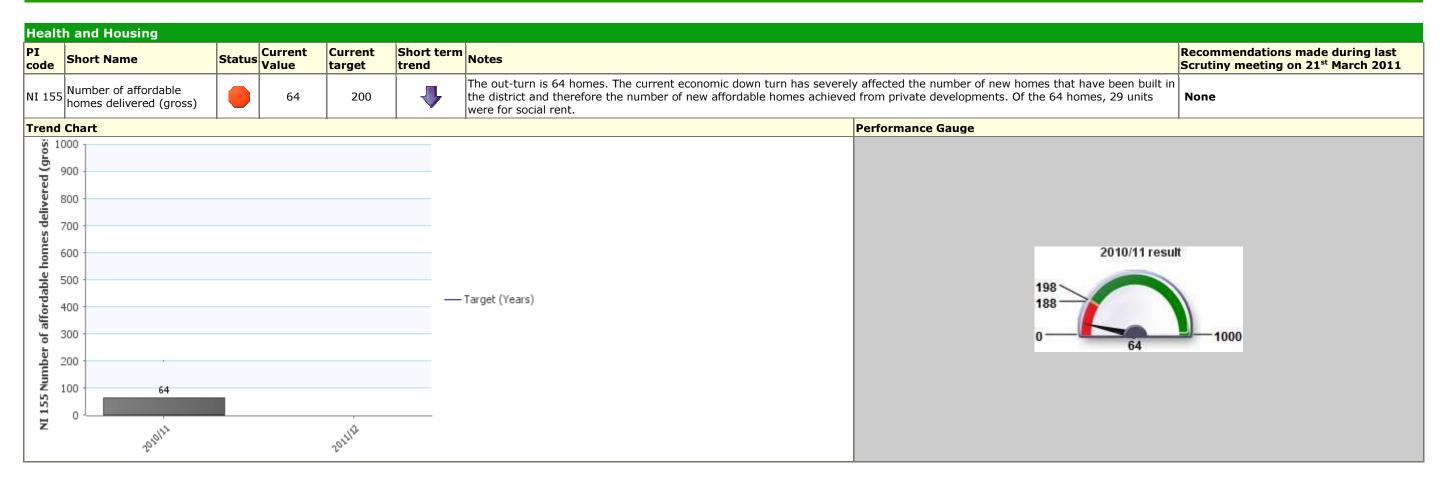


	PI Status		Long Term Trends		Short Term Trends
•	Alert	1	Improving	•	Improving
<u> </u>	<u></u> Warning		No Change	-	No Change
<b>②</b>	ОК	-	Getting Worse	-	Getting Worse
?	Unknown				
Data Only					

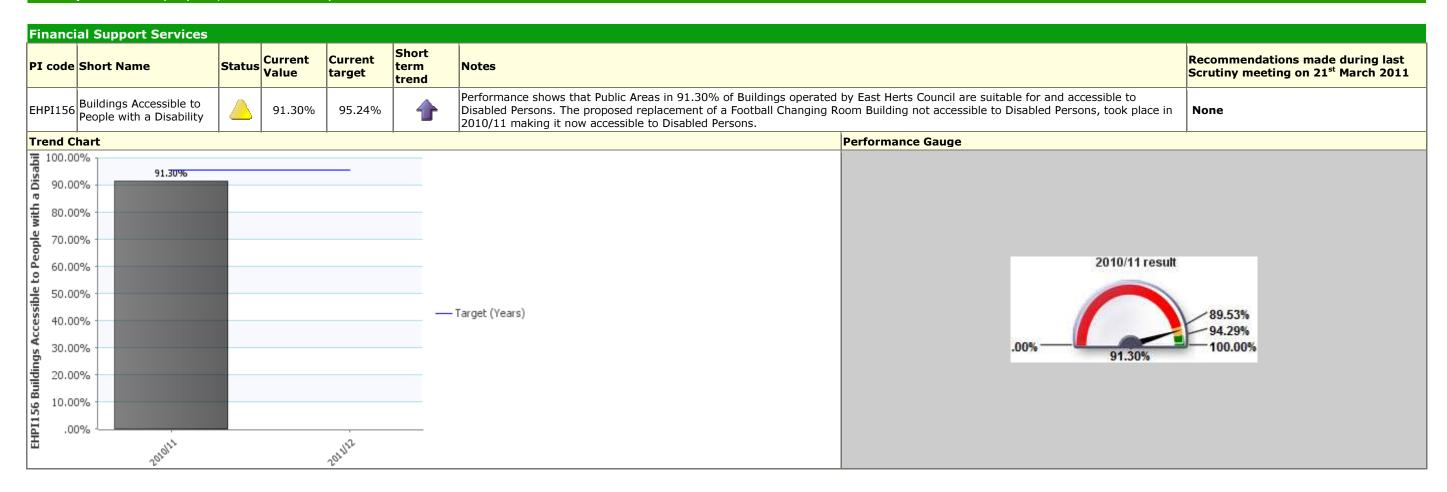
#### Traffic Light Red Description Leading the way, working together



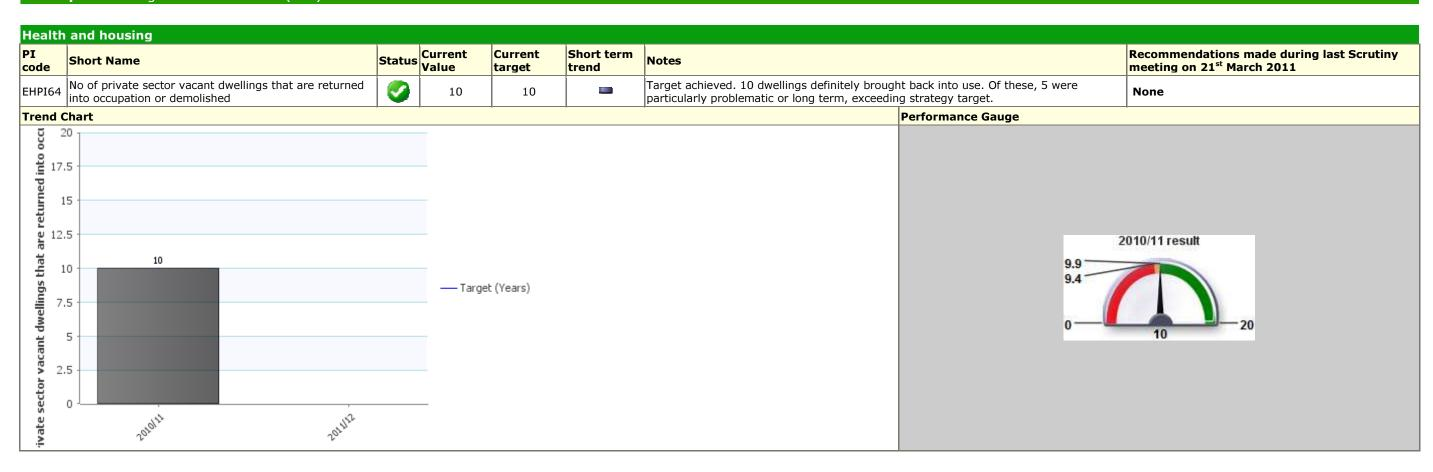
#### Traffic Light Red Description Shaping now, shaping the future



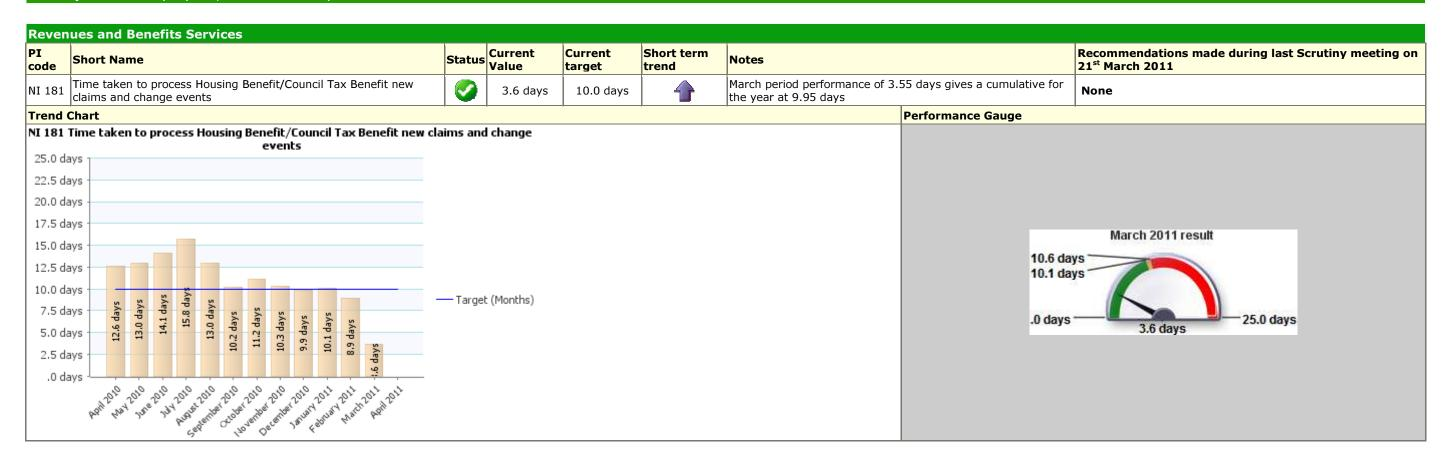
## **Traffic Light** Amber **Description** Fit for you



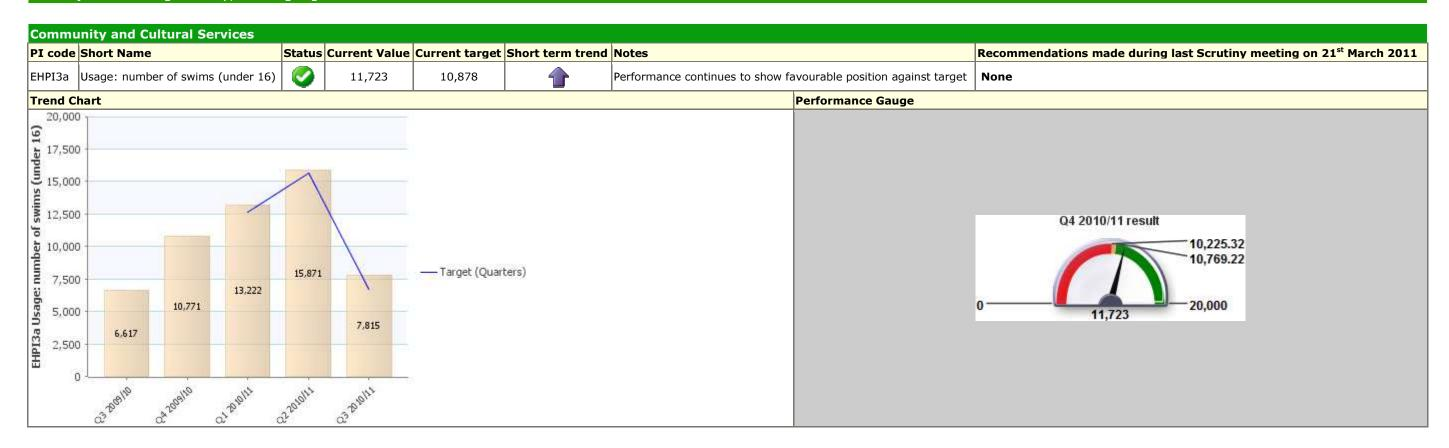
## Traffic Light Green Description Caring about what's built (and) where

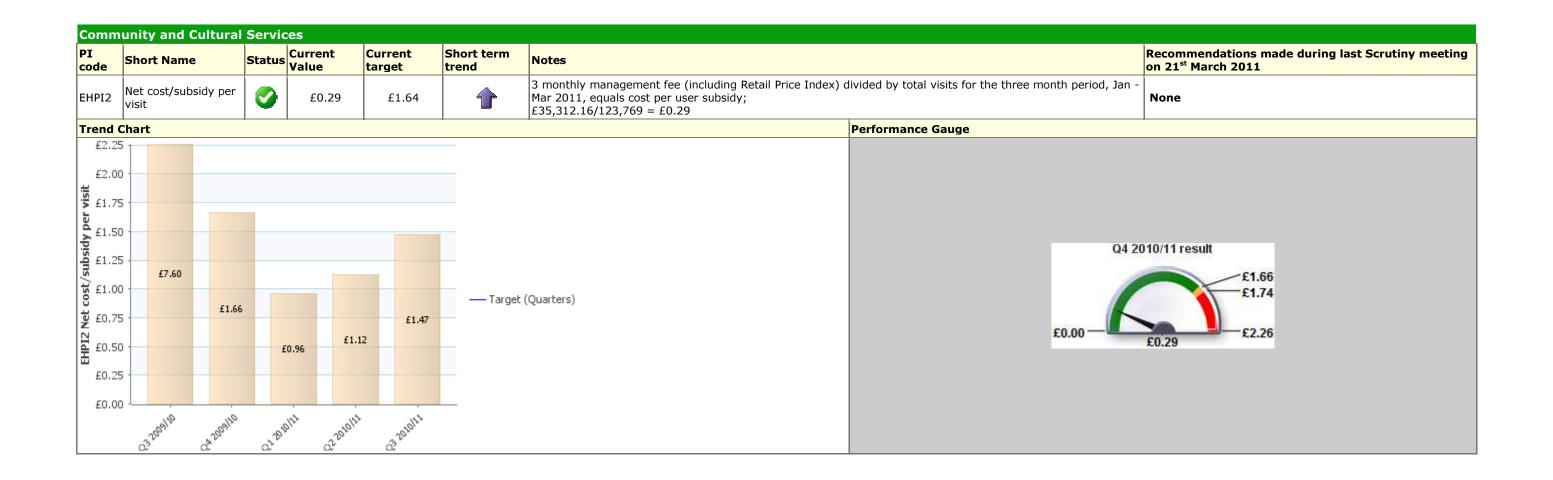


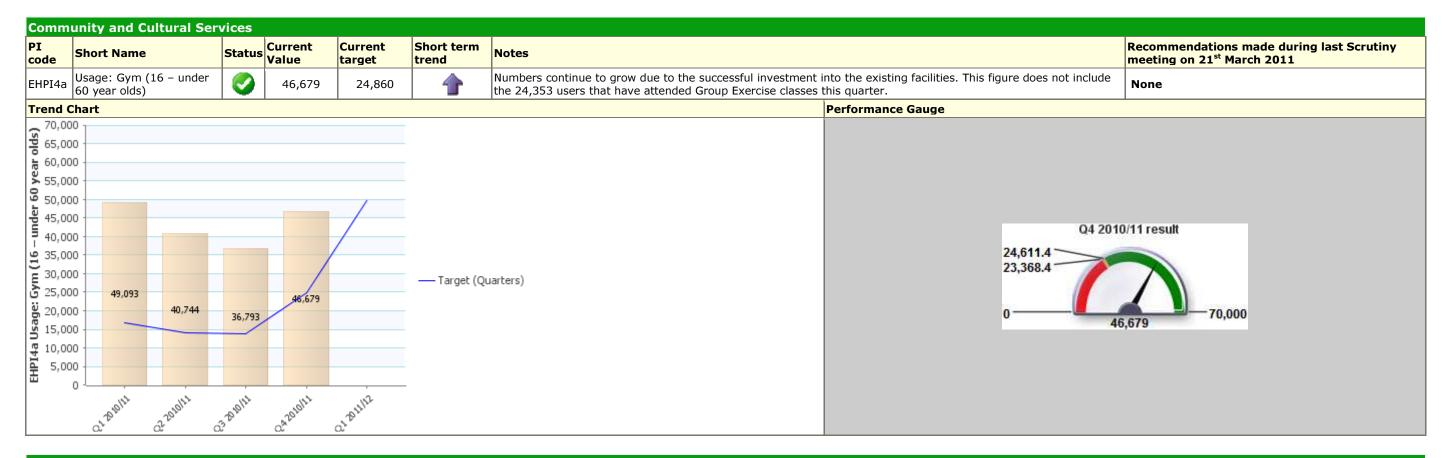
## Traffic Light Green Description Fit for purpose, services fit for you

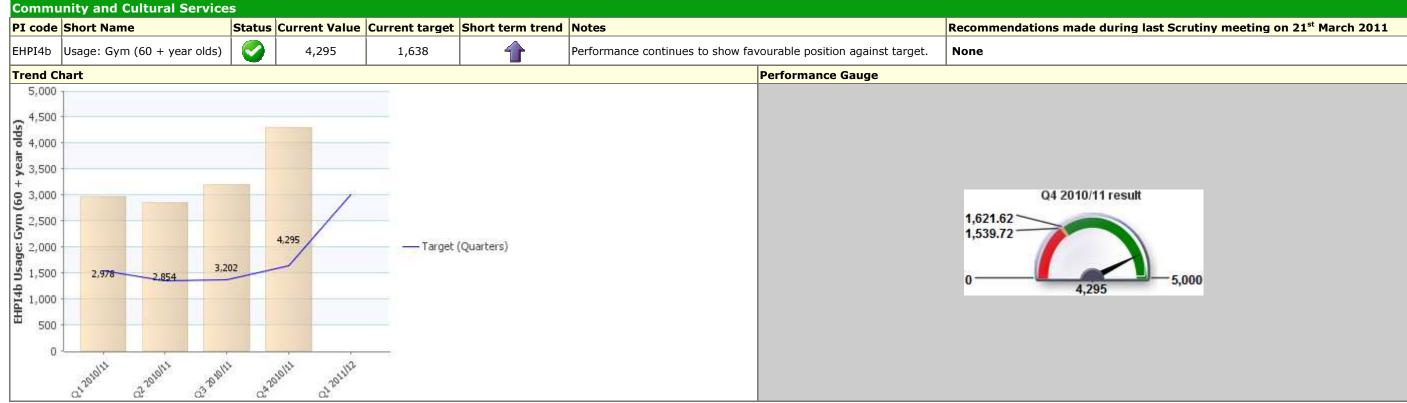


## Traffic Light Green Description Leading the way, working together

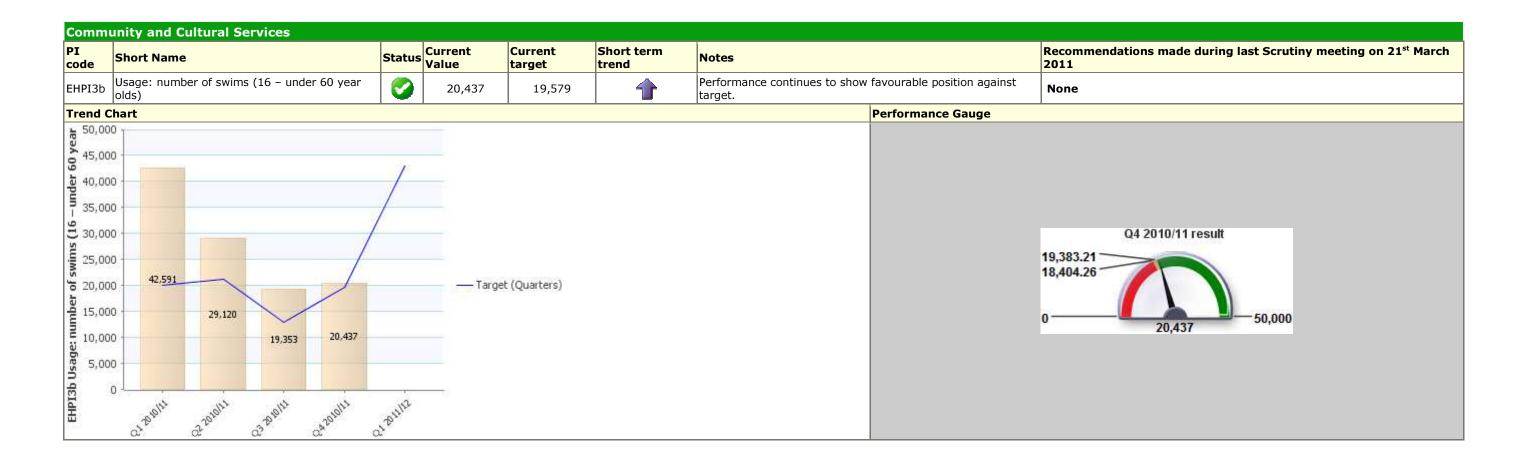






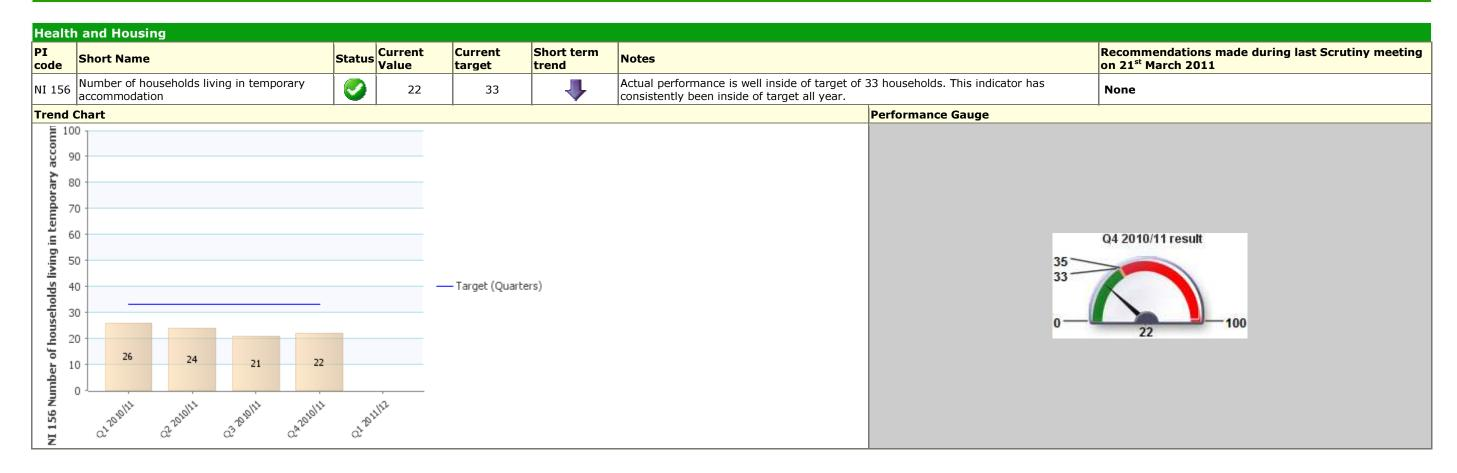


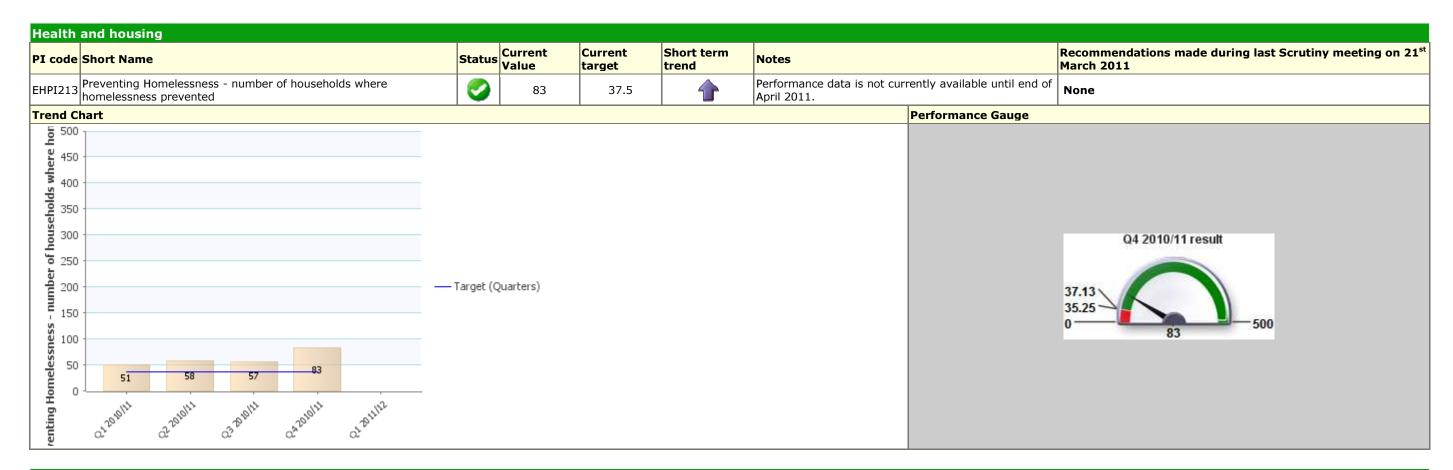
### Essential Reference Paper B

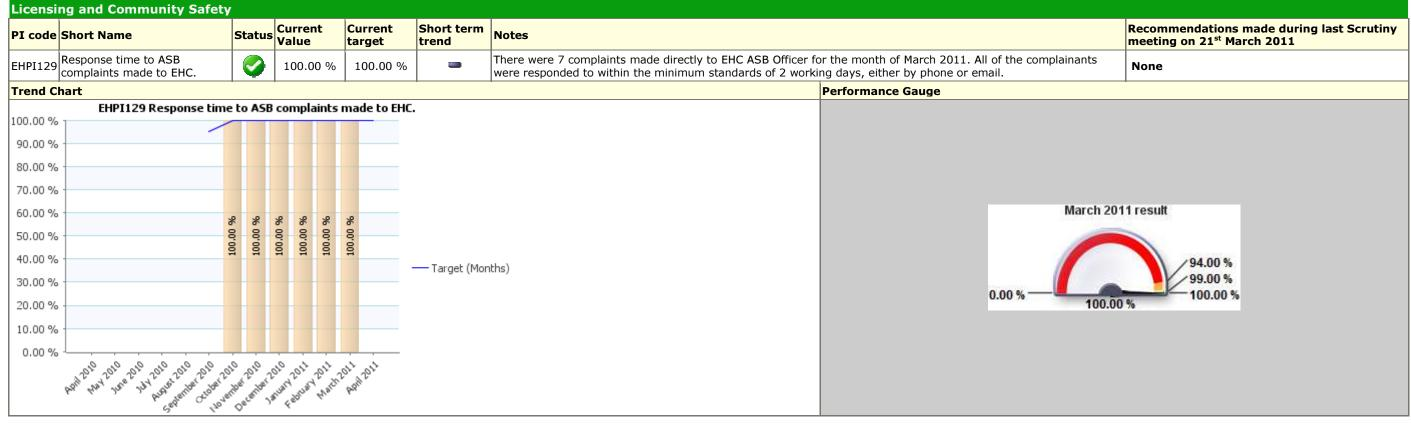


#### Traffic Light Green

**Description** Promoting prosperity & well being providing access & opportunities







# **Traffic Light** Data Only **Description** Fit for purpose, services fit for you

Licensii	ensing and Community Safety												
PI code	Short Name	Status	_	Current target	trena	Notes	Recommendations made during last Scrutiny meeting on 21 <sup>st</sup> March 2011						
EHPI8.33	Net cost of Licensing per Hackney Carriage license	1	£182.04	No 2010/11 outturn data until the close of the 2010/11 financial account in July 2011.	None								
Trend Cl	hart				Performance Gauge	Performance Gauge							
						2009/10 result							
						£182.04							

Licensin	Licensing and Community Safety												
	Short Name	Status	Current Value	Current target	Short term trend	Notes		Recommendations made during last Scrutiny meeting on 21 <sup>st</sup> March 2011					
EHPI8.34a	Net cost of Licensing per LA2003 Premises Licenses	4	£226.88		1	No 2010/11 outturn data until the cloin July 2011.	se of the 2010/11 financial accounts	None					
Trend Cha	•	-	-			Performance Gauge							
						2009/10 result £226.88							

Licensin	g and Community Safety		Licensing and Community Safety												
PI code	Short Name	Status	Current Value	Current target	Short term trend	Notes		Recommendations made during last Scrutiny meeting on 21 <sup>st</sup> March 2011							
EHPI8.34b	Net cost of Licensing per all Premises Licenses (LA2003, GA2005 and Misc)	25	£222.42		1	No 2010/11 outturn data until the accounts in July 2011.	close of the 2010/11 financial	None							
Trend Cha	art	•		I	Performance Gauge										
					2009/10 result										
								£222.42							

Licensii	ng and Community Safety								
PI code Short Name Status Current Value Current trend Notes								Recommendations made during last Scrutiny meeting on $21^{\rm st}$ March 2011	
EHPI8.35	Net cost of East Herts funded Police Community Support Officers per head of population	1	£0.75		1	No 2010/11 outturn data until t accounts in July 2011.	he close of the 2010/11 financial	None	
<b>Trend Cl</b>	hart	-	Performance Gauge						
					2009/10 result				
							£0.75		

Revenu	Revenues & Benefits												
PI code	Short Name	Status	Current Value		Short term trend	Notes		Recommendations made during last Scrutiny meeting on 21st March 2011					
EHPI8.11	Net cost of Housing and Council Tax Benefit per claim	1	£82.35		4	No 2010/11 outturn data until the clos in July 2011.	se of the 2010/11 financial accounts	None					
Trend Cl	hart					Performance Gauge							
						2009/10 result							
								£82.35					

Revenu	es & Benefits						
PI code	PI code Short Name Status Current Value Current target Short term trend Notes						Recommendations made during last Scrutiny meeting on 21 <sup>st</sup> March 2011
IFHPIN I	Net cost of Collecting Council Tax per property	4	£17.83		No $2010/11$ outturn data until the close of the $2010/11$ financial accounts in July $2011$ .	None	
Trend Ch	nart				Performance Gauge		
						2009/10 result	
							£17.83

Traffic Light Data Only Description Promoting prosperity & well being providing access & opportunities

Commu	ommunity and Culture												
PI code	Short Name	Status	l	Current target	Short term trend	Notes		Recommendations made during last Scrutiny meeting on 21st March 2011					
EHPI8.41	Net cost of swimming pool per swim	45	£24.34			No 2010/11 outturn data until the close July 2011.	of the 2010/11 financial accounts in	None					
Trend C	hart	•					Performance Gauge						
							2009/10 result £24.34						

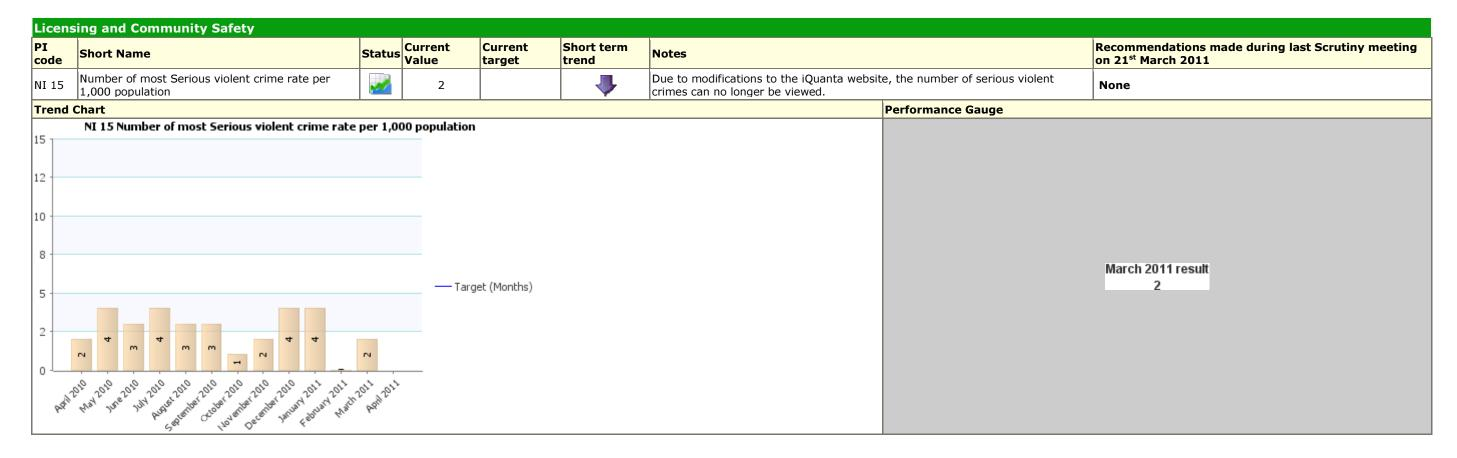
Commu	Community and Culture												
PI code	Short Name	Status		Current target	trena	Notes		Recommendations made during last Scrutiny meeting on 21 <sup>st</sup> March 2011					
EHPI8.42	Net cost of Citizen Advice Bureau per contact	4	£18.96		1	No 2010/11 outturn data until the close July 2011.	e of the 2010/11 financial accounts in	None					
Trend Ch	nart	-			Performance Gauge								
							2009/10 result						
								£18.96					

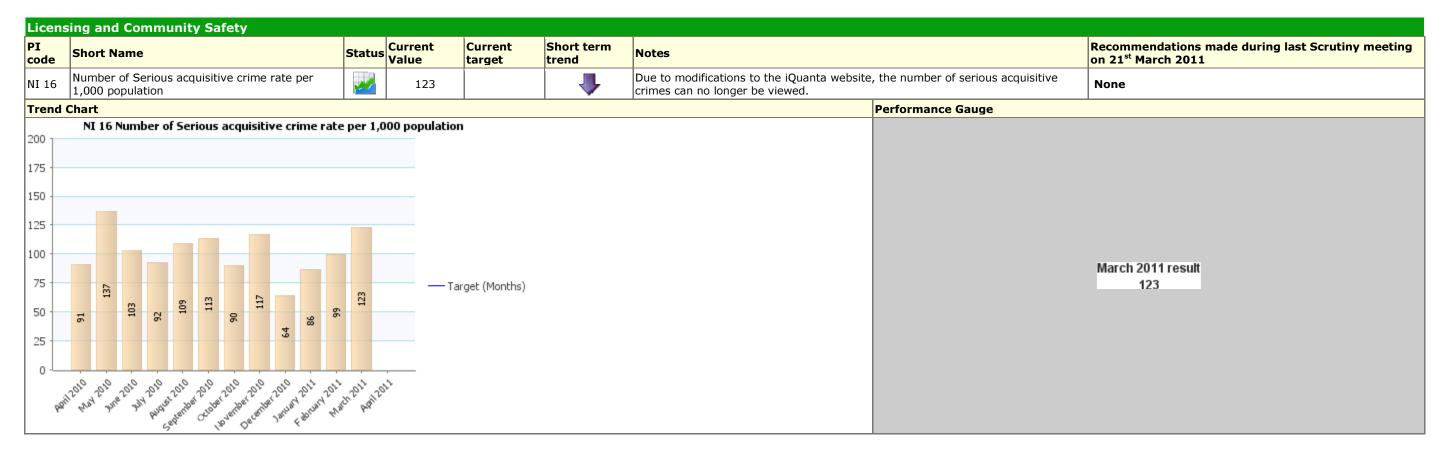
Commu	Community and Culture											
PI code   Short Name   Status   Current   Current   Short term   trend   Notes							Recommendations made during last Scrutiny meeting on 21st March 2011					
EHPI8.43	Net cost of Meals on Wheels per number served per annum	4	£684.25		1	No 2010/11 outturn data until the caccounts in July 2011.	lose of the 2010/11 financial	None				
Trend C	hart	-		-	•	Performance Gauge						
						2009/10 result						
								£684.25				

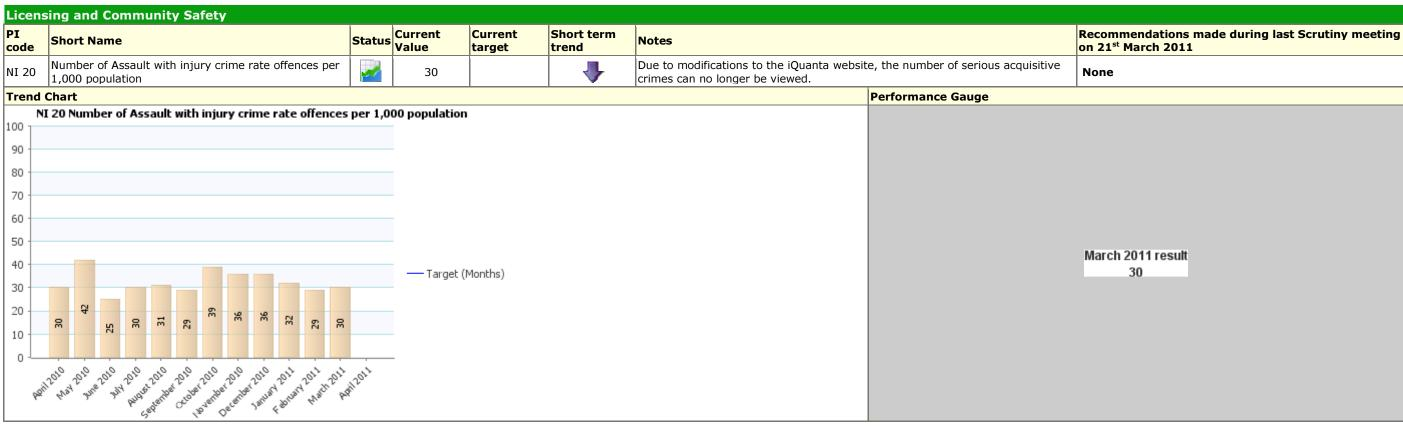
Health	and Housing							
			Current Value		Recommendations made during last Scrutiny meeting on 21st March 2011			
EHPI8.37	Net cost of Environmental Health per food inspection	-	£3,368.08		- ♣	No 2010/11 outturn data until the clo in July 2011.	se of the 2010/11 financial accounts	None
Trend CI	hart		•	-		Performance Gauge		
						2009/10 result £3,368.08		

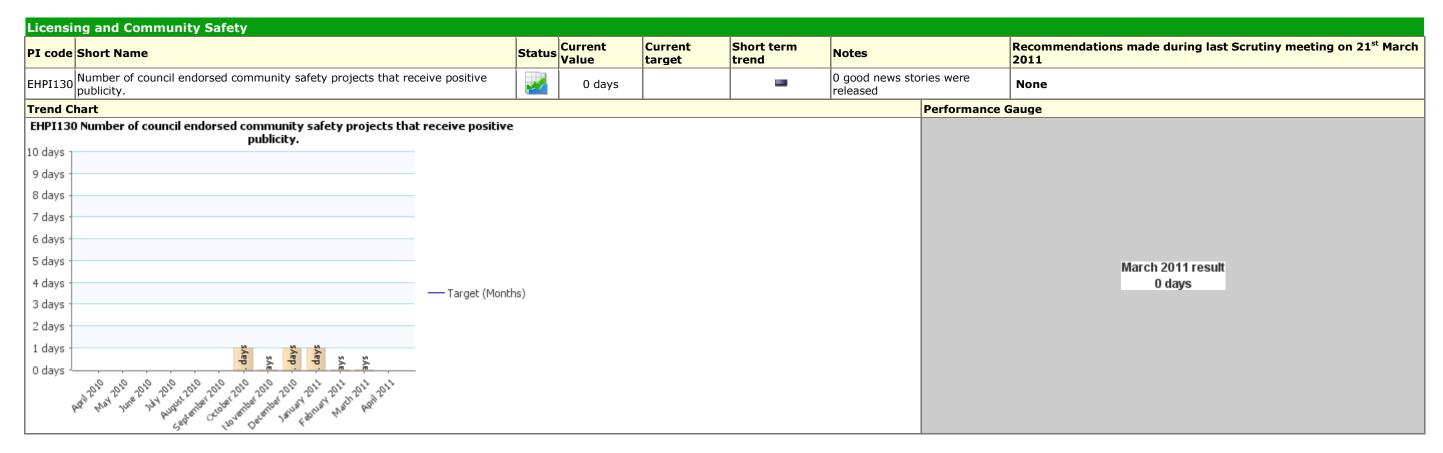
Health a	and Housing						
PI code	Short Name	Status		Current target	Short term trend	Notes	Recommendations made during last Scrutiny meeting on 21st March 2011
EHPI8.38	Net cost of Environmental Health per health and safety inspection	4	£10,498.93			No 2010/11 outturn data until the close of the 2010/11 financial accounts in July 2011.	None
Trend Ch	nart			Performance Gauge			
					2009/10 result		
							£10,498.93

<b>Health</b>	Health and Housing										
		Status	Current Value	Current target	Short term trend	Notes		Recommendations made during last Scrutiny meeting on 21st March 2011			
EHPI8.40	Net cost of the Homelessness Service per presentation	4	£5,533.67			No 2010/11 outturn data until the close of the 2010/11 financial accounts in July 2011.		None			
Trend Cl	nart	•	•		Performance Gauge						
				2009/10 result £5,533.67							









## Traffic Light Unknown Description Leading the way, working together

Comm	Community and Cultural Services									
PI code	Short Name	Status	Current Value		Short term trend	Notes	Recommendations made during last Scrutiny meeting on 21 <sup>st</sup> March 2011			
	% of customers satisfied with the service - All	?	68.00%			No 2010/11 outturn data available for the indicators below. The service is currently awaiting a survey analysis which is expected to be available by 19 July 2011.		None		
Trend	Chart					Per	Performance Gauge			
							N/A			

PI code	Short Name	State	us Current Value	Current target	Short term trend	Notes	Recommendations made during last Scrutiny meeting on 21 <sup>st</sup> March 2011
HPI b	% of customers satisfied with the service - Leventhorpe	?	67.00%		?	No 2010/11 outturn data available for the indicators below. The service is currently awaiting a survey analysis which is expected to be available by 19 July 2011.	None
rend	Chart					Performance Gauge	
							N/A
omn	nunity and Cultural Services						
I ode	Short Name			Current target	Short term trend	Notes	Recommendations made during last Scrutiny meeting on 21 <sup>st</sup> March 2011
HPI c	% of customers satisfied with the service - Hartham	?	68.00%			No 2010/11 outturn data available for the indicators below. The service is currently awaiting a survey nalysis which is expected to be available by 19 July 2011.	None
rend	Chart					Performance Gauge	
							N/A
omn	nunity and Cultural Services						
I ode	Short Name	Status	Current Value	Current target	Short term trend	Notes	Recommendations made during last Scrutiny meeting on 21 <sup>st</sup> March 2011
HPI d	% of customers satisfied with the service - Fanshawe	?	68.00%			No 2010/11 outturn data available for the indicators below. The service is currently awaiting a survey analysis which is expected to be available by 19 July 2011.	None
Trend Chart						Performance Gauge	
							N/A
	our in and Cultural Comices						
omn I	nunity and Cultural Services		Current	Current	Short term		Recommendations made during last Scrutiny
ode	Short Name	Stati	Value	target	trend	Notes	meeting on 21 <sup>st</sup> March 2011
HPI e	% of customers satisfied with the service - Ward Freman	?	57.00%		?	No 2010/11 outturn data available for the indicators below. The service is currently awaiting a survey analysis which is expected to be available by 19 July 2011.	None
rend	Chart					Performance Gauge	
							N/A
omn	nunity and Cultural Services						
I ode	Short Name	Sta	Current Value	Current target	Short term trend	Notes	Recommendations made during last Scrutin meeting on 21 <sup>st</sup> March 2011
HPI f	% of customers satisfied with the service - Grange Paddocks		84.00%	6	?	No 2010/11 outturn data available for the indicators below. The service is currently awaiting a survey analysis which is expected to be available by 19 July 2011.	None
rend	Chart					Performance Gauge	
							N/A

# **Traffic Light** Unknown **Description** Shaping now, shaping the future

Plann	Planning and Building Control								
PI code	Short Name	Status	Current Value	Current target	Short term trend	Notes		Recommendations made during last Scrutiny meeting on 21 <sup>st</sup> March 2011	
NI 154	Net additional homes provided	?	N/A	375		2010/11 Outturn not yet available. Data analysis undertaken by available by June/July. Data included in the Councils Annual Mon		None	
Trend	Chart				•	ļ.	Performance Gauge		
							N/A		